

Krsnaa Diagonsitics Ltd

IPO Report

02nd Aug 21

SU	BSC	RIB	Ε

Snapshot

Krsnaa Diagnostic is one of the largest differentiated diagnostic service provider in India . It provide a range of technologyenabled diagnostic services such as imaging (including radiology), pathology/clinical laboratory and tele-radiology services to public and private hospitals, medical colleges and community health centres pan-India.

VALUATION

Company is bringing the issue at price band of Rs 933-954 per share at ev/ebidta multiple of 34x.

We like Unique and scaled business model of company.Company with its strong brand equity has extensive footprint across India with robust infrastructure. With robust revenue visibility; ,company is well positioned to capitalize on healthcare spending across public and private sectors

Hence we recommend "Subscribe" on issue both for listing gains & long term perspective.

Price Band (Rs./Share)	933-954			
Opening date of the issue	04 th August 2021			
Closing Date of the issue	06 th August 2021			
No of shares pre issue	27,191,528 Eq Shares			
Issue size (Rs. Cr)	Rs 1213 Cr			
Offer For Sale (No)	8525520 Eq Shares			
Fresh Issue	Rs 400 Cr			
Employee Reservation	Rs 20 Cr (Employee Discount Rs 93/share)			
Face Value (Rs/ share)	5			
Bid Lot	15			
BIDDING DETAILS				
QIBs (Including Anchor)	75% of the offer (Approx 9381562 Shares)			
Non-Institutional	15% of the offer (Approx. 1876312 Shares)			
	10% of the			
Retail	offer (Approx. 1250874 Shares)			
Retail Lead managers				
	Shares)			

WHAT WE LIKE

Business model with robust revenue visibility

Krsnaa's operations across radiology and pathology provide it with diversified sources of revenue. Krsnaa's PPP agreements, to deploy diagnostic centres for its radiology and pathology services are typically long-term contracts that ensure visibility of revenues for company's operations. The term of its contracts with public health agencies ranges between two years and 10 years and typically include a term extension clause based on performance and mutual agreement.

Unique and scaled diagnostics company

Krsnaa is one of the largest differentiated diagnostic service provider in India .It provide a range of technology enabled diagnostic services such as imaging (including radiology), pathology/clinical laboratory and tele-radiology services to public and private hospitals, medical colleges and community health centres pan-India. In the PPP segment, Krsnaa collaborate with central, state and municipal government operated health and medical facilities for the deployment and operation of its s diagnostic centres. Krsnaa also partners with several private sector hospitals and health centres to establish diagnostic centres within their premises. Since inception and as of June 30, 2021, company have been awarded 38 contracts on a PPP basis, of which 32 projects have been executed while in the private healthcare segment, company have 26 active collaborations.

Operate a large tele-radiology reporting hub

Krsnaa operate a large tele-radiology reporting hub in Pune which is among the largest in India and equipped with sophisticated equipment and operated by a panel of experts and qualified radiologists that enable company to serve patients in remote locations where diagnostic facilities are limited. The tele-radiology hub is capable of processing large volumes of X-rays, CT scans and MRI scans round the clock over 365 days a year, including over 126,000 CT scans, over 31,500 MRIs and over 1,500,000 X-rays per month.



Krsnaa Diagonsitics Ltd

COMPANY BACKGROUND

Krsnaa is one of the largest differentiated diagnostic service provider in India. Company provide a range of technology-enabled diagnostic services such as imaging (including radiology), pathology/clinical laboratory and tele-radiology services to public and private hospitals, medical colleges and community health centres pan-India. Company is the fastest growing diagnostic chain in India on multiple parameters including operating income, operating profit before depreciation, interest and tax ("OPBDIT") and profit after tax between Fiscal 2017 and Fiscal 2020 and volume of tests conducted between Fiscal 2018 and Fiscal 2021 (amongst players with revenues exceeding ₹1,500 million). Company also operate one of India's largest tele-radiology reporting hubs in Pune that is able to process large volumes of X-rays, CT scans and MRI scans round the clock and 365 days a year, and allows to serve patients in remote locations where diagnostic facilities are limited. Company provide quality and inclusive diagnostic services at affordable rates across various segments. Since inception, company have served more than 23 million patients.

Krsnaa focus on the public private partnership ("PPP") diagnostics segment and have the largest presence in the diagnostic PPP segment . Company's PPP agreements are typically long-term in nature and ensure predictability of revenues from operations. 77.59% of all tenders (by number) company have bid for being granted to it. As of June 30, 2021, company have deployed 1,797 diagnostic centres pursuant to PPP agreements with public health agencies. In addition to the PPP segment, company have been growing its collaboration with private healthcare providers to operate diagnostic centres within their facilities, and have expanded from operating 14 diagnostic centres, as of March 31, 2019 to 17 diagnostic centres, as of March 31, 2020 and to 20 diagnostic centres as of March 31, 2021 while company operated 26 such diagnostic centres as of June 30, 2021.

Certain key operational performance indicators in relation to company's business operations are set out below:

Parameters	As of	As of and for the						
	2019	2020 2021		three months ended June 30,				
Operational Parameters								
Diagnostic Centres								
Radiology	833	897	1365	1370				
- Pathology (including	440	455	465	487				
Collection Centres &								
Processing Centres)								
Collection Centres	409	422	425	443				
Processing Centres	31	33	40	44				
Tests Conducted								
- Radiology	1950356	3476253	3054032	790198				
Pathology	5441779	7176459	6319285	2803747				
Equipment								
-CT Scan	44	53	62	62				
-X-Ray	804	860	876	937				
-MRI	18	23	26	27				

Source:RHP

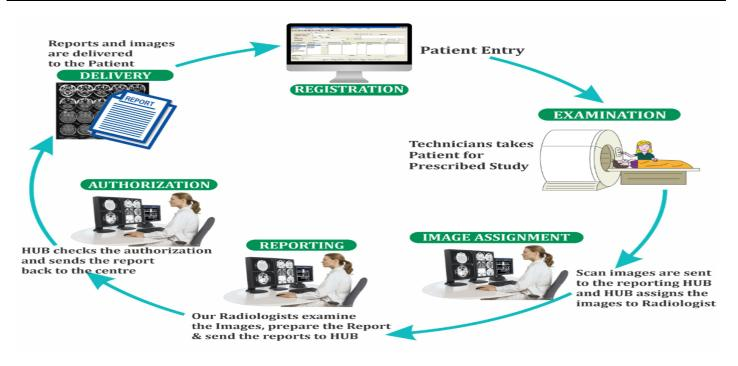


Krsnaa Diagonsitics Ltd

INVESTMENT RATIONALE	
Unique and scaled diagnostics company	Krsnaa's business is focused on providing diagnostic services to the mass segment, particularly in tier II and tier III cities and towns in India in addition to metros and tier I cities. Company's patient base includes large segments of government employees and their families, including public administrative officials, defence personnel, members of the judiciary and patients covered under the National Health Scheme. In Fiscal 2019, 2020 and 2021 and in the three months ended June 30, 2021, company served 3.25 million, 5.27 million, 5.18 million and 1.88 million patients, respectively.
Extensive footprint across India with robust infrastructure	Krsnaa's network of diagnostic centres spans 13 states across India and as of June 30, 2021 were present in over 1,800 locations. Company commenced operations in Fiscal 2011 with two radiology diagnostic centres and as of June 30, 2021, company have established 1,370 radiology diagnostic centres and 487 pathology diagnostic centres including 443 collection centres. Company have a significant presence in each state where it operate and as part of the diagnostic centres company establish, it have deployed and operate diagnostic centres across multiple locations within a particular state. Company operated 24 private diagnostics centres and 590 centres in collaboration with public health agencies across 36 districts in Maharashtra where it provide radiology, pathology and tele-radiology services as of June 30, 2021.
Well positioned to capitalize on healthcare spending across public and private sectors	CRISIL Research estimates the size of the diagnostic industry in India to be between ₹710 billion and ₹730 billion in Fiscal 2021, clocking a CAGR of 13% to 14% between Fiscal 2017 and Fiscal 2020, mirroring the growth from healthcare delivery services. The industry is expected to grow at 14% and 17% and achieve a value of ₹920 billion and ₹980 billion between Fiscal 2020 and Fiscal 2023. Going forward, the government's share within the diagnostic industry is projected to grow at a CAGR of between 14% and 17% to ₹125 billion - ₹135 billion between Fiscal 2020 and Fiscal 2023, driven by government-led programs. The National Health Mission ("NHM") seeks to achieve universal access to equitable, affordable and quality health care services that are accountable and responsive to people's needs. Under the NHM, the PPP model has gained traction. The PPP model aids the expansion of quality healthcare services into less-developed and remote regions of the country . Company's track-record of executing PPP contracts across India with public health agencies to provide diagnostic services within public hospitals will ensure that it stand to benefit from such increased healthcare spending. Since commencing operations company have completed 32 PPP contracts and as of June 30, 2021 operated 1,797 diagnostics centres in public healthcare facilities across 13 states.
Ability to maintain cost competitiveness through operating leverage	The volume tests, company undertook between Fiscal 2018 and Fiscal 2021 grew at a CAGR of 20% which was the highest among amongst diagnostic companies with revenues exceeding ₹1,500 million .Larger volumes help diagnostic chains achieve economies of scale, as equipment are optimally utilized and operating costs are spread over a larger number of centres . Company's high diagnostics volumes in-turn help it enjoy economies of scale and thereby optimize company's operational costs, resulting in price competitiveness. Company's ability to competitively price its diagnostic services has enabled it to convert bids into actual contracts and is evident from company's bidwin rate of 77.59% for tenders (by number) that it bid for since commencement of operations.



COMPANY'S TELE-RADIOLOGY HUB PROVIDES ROUND THE CLOCK SERVICES



Source : RHP

OBJECTS OF ISSUE

- The net proceeds of the Fresh Issue are proposed to be utilised in the following manner:
- 1. Proposing to finance the cost of establishing diagnostics centres at Punjab, Karnataka, Himachal Pradesh and Maharashtra.
- 2. Repayment/pre-payment, in full or part, of borrowings from banks and other lenders availed by company; and
- 3. General corporate purposes.

RISKS

Substantial portion of company's revenue from operations depend on payments under contracts with public health agencies. If company is unable to negotiate and retain similar fee arrangements, if the contracts are cancelled, or if company is unable to realize payments due to it, company's business may be materially and adversely affected.

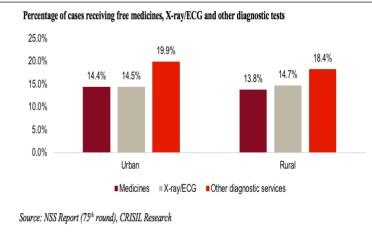
Source:RHP



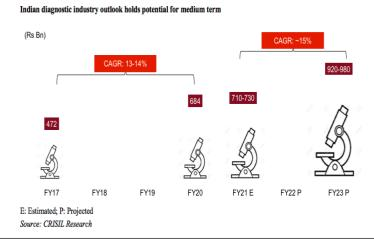
Krsnaa Diagonsitics Ltd

INDUSTRY OVERVIEW

% of cases receiving free medicine X Ray & other diagnostic services



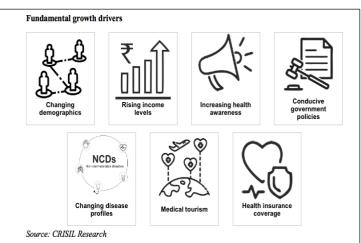
India diagnostic industry sector outlook

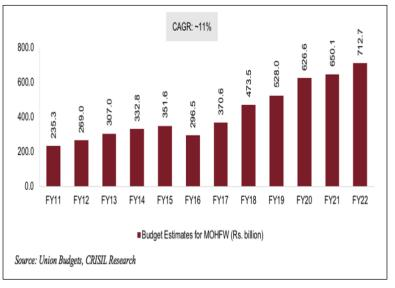


Central Reduced capital Linking private Covid-19 led Adoption by more government outlay by medical colleges demand states and with district municipal health schemes government generation hospitals corporations Source: CRISIL Research

Growth Drivers of Govt led (PPP model) diagnostic

Growth drivers for the government-led (PPP model) diagnostic



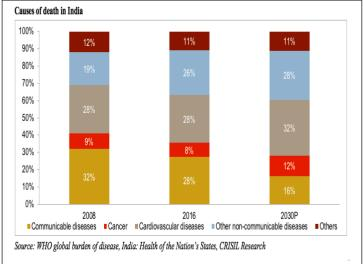


Budget Estimates for MOHFW

Source: RHP

Causes of death in India

Fundamental growth drivers





Krsnaa Diagonsitics Ltd

(Rs in Mn)

Financials	FY21	FY20	FY19
Total Revenue (A)	3964.56	2584.27	2092.35
Gain on fair value movement of CCPS	2527.84		
Total Income	6492.40	2584.27	2092.35
Total Expenditure (B)	3026.45	3726.47	2468.32
EBIDTA	3465.95	-1142.20	-375.97
EBIDTA Margin	53.38	-44.20	-17.97
Other Income	122.36	129.52	50.80
Depreciation	374.39	324.11	256.40
EBIT	3213.92	-1336.79	-581.57
Interest	259.40	246.64	195.69
PBT	2954.52	-1583.43	-777.26
Tax	1105.23	-463.81	-196.69
PAT	1849.29	-1119.62	-580.57
NPM	28.48	-43.32	-27.75
ROE %	79.76	-56.83	-68.37
EPS	71.86	-43.53	-24.13
Eq Cap	64.95	51.63	51.63
Net Worth	2,318.65	-1,969.77	-849.21

PEERS ANALYSIS

Following is peer group analysis:

Key Financial Parameters

Key Financials (FY21)	Op Income			OPBDIT		PAT			
	(Rs Mn)	YoY Growth (%)	CAGR (FY18-21)	(Rs Mn)		CAGR (FY18-21)	(Rs Mn)	YoY Growth (%)	CAGR (FY18-21)
DLPL	15,818	19%	14%	4368		18%	2965	30%	20%
SRL	10,321	2%	2%	1711		4%	1312	53%	20%
Metropolis	9,980	16%	16%	2860		17%	1830	43%	158%
Thyrocare	4,967	14%	11%	1734		4%	1132	28%	7%
Krsnaa	2,883	58%	47%	943		41%	1849	n.m	236%
Vijaya	3,768	11%	15%	1660		28%	849	36%	35%
Suburban	1,701	14%	13%	144		n.m	76	n.m	n.m

Source: RHP



DISTRIBUTION | DEPOSITORY | PMS

Krsnaa Diagonsitics Ltd

DISCLAIMER

HEM Securities Limited ("Research Entity or HSL") is regulated by the Securities and Exchange Board of India ("SEBI") and is licensed to carry on the business of broking, depository services, merchant banking services, Portfolio Management Services and other related activities. Broking services offered by HEM Securities Limited are under SEBI Registration No.: INZ000168034.

This Report has been prepared by HEM Securities Limited in the capacity of a Research Analyst having SEBI Registration No. INH100002250 and distributed as per SEBI (Research Analysts) Regulations 2014. This report does not constitute an offer or solicitation for the purchase or sale of any financial instrument or as an official confirmation of any transaction. The information contained herein is from publicly available data or other sources believed to be reliable. This report is provided for assistance only and is not intended to be and must not alone be taken as the basis for an investment decision. The user assumes the entire risk of any use made of this information. Each recipient of this report should make such investigation as it deems necessary to arrive at an independent evaluation of an investment in the securities of companies referred to in this document (including the merits and risks involved), and should consult his own advisors to determine the merits and risks of such investment. This should not be construed as invitation or solicitation to do business with HSL. The investment discussed or views expressed may not be suitable for all investors.

This information is strictly confidential and is being furnished to you solely for your information. This information should not be reproduced or redistributed or passed on directly or indirectly in any form to any other person or published, copied, in whole or in part, for any purpose. This report is not directed or intended for distribution to, or use by, any person or entity who is a citizen or resident of or located in any locality, state, country or other jurisdiction, where such distribution, publication, availability or use would be contrary to law, regulation or which would subject HSL and associates / group companies to any registration or licensing requirements within such jurisdiction. The distribution of this report in certain jurisdictions may be restricted by law, and persons in whose possession this report comes, should observe, any such restrictions. The information given in this report is as of the date of this report and there can be no assurance that future results or events will be consistent with this information. This information is subject to change without any prior notice. HSL reserves the right to make modifications and alterations to this statement as may be required from time to time. HSL or any of its associates / group companies shall not be in any way responsible for any loss or damage that may arise to any person from any inadvertent error in the information contained in this report. HSL is committed to providing independent and transparent recommendation to its clients. Neither HSL nor any of its associates, group companies, directors, employees, agents or representatives shall be liable for any damages whether direct, indirect, special or consequential including loss of revenue or lost profits that may arise from or in connection with the use of the information. Our proprietary trading and investment businesses may make investment decisions that are inconsistent with the recommendations expressed herein. Past performance is not necessarily a guide to future performance. The disclosures of interest statements incorporated in this report are provided solely to enhance the transparency and should not be treated as endorsement of the views expressed in the report.

We offer our research services to clients as well as our prospects. Though this report is disseminated to all the customers simultaneously, not all customers may receive this report at the same time. We will not treat recipients as customers by virtue of their receiving this report.

HSL and its associates, officer, directors, and employees, research analyst (including relatives) worldwide may: (a) from time to time, have long or short positions in, and buy or sell the securities thereof, of company(ies), mentioned herein or (b) be engaged in any other transaction involving such securities and earn brokerage or other compensation or act as a market maker in the financial instruments of the subject company/company(ies) discussed herein or act as advisor or lender/borrower to such company(ies) or have other potential/material conflict of interest with respect to any recommendation and related information and opinions at the time of publication of research report or at the time of public appearance.

Investments in securities market are subject to market risks, read all the related documents carefully before investing.