

## **INDIA PESTICIDES LTD**

# IPO Report

### 21<sup>st</sup> June 21

### SUBSCRIBE

## Snapshot

India Pesticides is an R&D driven agro-chemical manufacturer of Technicals with a growing Formulations business, and is one of the fastest growing agro-chemical companies in terms of volume of Technicals manufactured.

### VALUATION

IPL is bringing the issue at price band of Rs 290-296 per share at p/e multiple 25 on post issue FY21 eps basis. We like the financial performance posted by company with healthy balance sheet status. As 19 Technicals are expected to go off-patent between 2019 and 2026 and an opportunity size of over US\$ 4.2 billion is expected due to this by 2026 which company is well poised to cater.

As for its technical product, company is globally cost competitive which helps company in posting superior margins.

With company's focus on increasing its product portfolio, expanding geographical presence, onboarding more customers for newer molecules apart from molecules which are under implementation & already lined up as some of them will be going on stream sometime in Sept /Oct, future prospects of company looks strong.

Hence we recommend "Subscribe" on issue both for listing gain & long term purpose.

ne 21			
Price Band (Rs./Share)	Rs 290-296		
Opening date of the issue	23 <sup>rd</sup> June 2021		
Closing Date of the issue	25 <sup>th</sup> June 2021		
No of shares pre issue	111,785,130 Eq Shares		
Fresh Issue (Rs)	Rs 100 Cr		
Offer For Sale (Rs)	Rs 700 Cr		
Issue size (Rs. Cr)	Rs 800 Cr		
Face Value (Rs/ share)	1		
Bid Lot	50		
Book Building			
QIBs (Including Anchor)	50% of the offer (Approx. 13,513,512 Shares)		
Non-Institutional	15% of the offer (Approx. 4,054,054 Shares )		
Retail	35% of the offer (Approx. 9,459,460 Shares)		
Lead managers	Axis Capital		
	JM Financial Ltd		
Registrar to the issue	KFIN Technologies Private Ltd.		
Research Analyst: Astha Jain			

### WHAT WE LIKE

### Strong R&D and product development capabilities

IPL have substantial experience in undertaking R&D activities as part of its manufacturing operations. Company's analytical capabilities include critical quality control measures, non GLP-5 batch analysis, stability studies, method validation and method development. With 19 Technicals are expected to go off patent protection ,as a result, the demand for these Technicals globally is expected to increase, particularly in regulated markets. With a number of products coming off patent, there will be significant opportunities to develop a number of off-patent/generic active intermediates. Company intend to continue to leverage company's R&D capabilities and manufacturing expertise and focus its investment in process innovation.

#### Long-term relationship with key customers

IPL's major customers include multinational corporations that look to collaborate with active ingredient manufacturers in India, leveraging their cost effective manufacturing supported by cheaper labour force and stronger Several of IPL's customers have been associated with company for over 10 years and certain of company's key customers include crop protection majors, such as, Syngenta Asia Pacific Pte. Ltd. and UPL Limited. R&D capabilities.

### Consistent track record of financial performance

IPL's total revenue from operations increased by 90.48% from ₹ 3,406.88 million in Fiscal 2019 to ₹ 6,489.54 million in Fiscal 2021. Company have been able to maintain its debt position and company's long term debt to equity ratio was 0.09, 0.06 and 0.02 as of March 31, 2019, 2020 and 2021. During Fiscals 2019, 2020 and 2021, company's ROCE was 32.33%, 35.82% and 45.18%, respectively, while its ROE was 23.46%, 27.48% and 34.63%, respectively. IPL's strong operating ratios and its healthy debt equity ratio have allowed company to grow its operations and will allow it to pursue other growth opportunities and fund strategic initiatives. In addition, company's EBITDA margin was 20.73%, 21.61% and 29.20%, respectively, for similar periods. This indicates strength in financials of company.



## **COMPANY BACKGROUND**

## INDIA PESTICIDES LTD

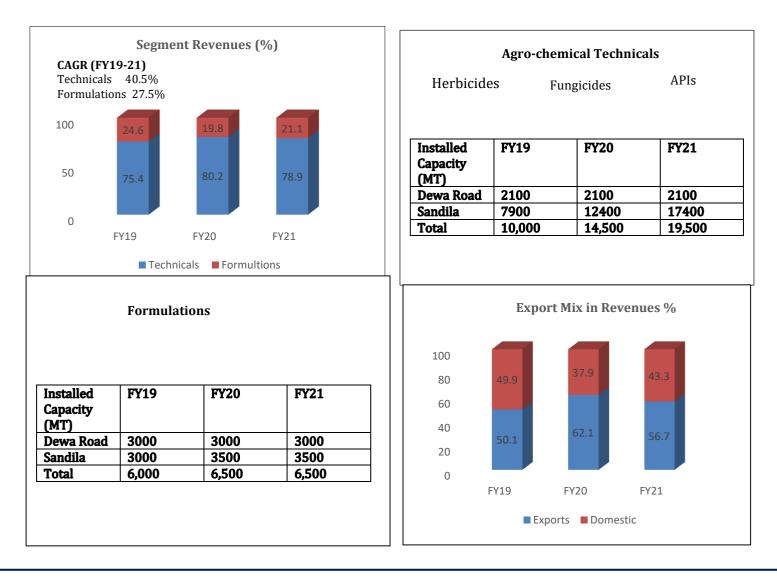
Company is growing agro-chemicals company in terms of volume of Technicals manufactured. IPL have recorded 37.17% year-on year growth in Technicals manufacturing (by volume) between Fiscal 2020 and Fiscal 2021, reaching more than 75% plant operating rate. IPL manufactured 15,003 MT of Technicals in Fiscal 2021. Company is the sole Indian manufacturer of five Technicals and among the leading manufacturers globally for Captan, Folpet and Thiocarbamate Herbicide, in terms of production capacity. Since commencing operations in 1984, company have diversified into manufacturing herbicide and fungicide Technicals and active pharmaceutical

ingredients ("APIs"). Company also manufacture herbicide, insecticide and fungicide Formulations.

### **MANUFACTURING FACILITIES**

IPL currently have two manufacturing facilities located at UPSIDC Industrial Area at Dewa Road, Lucknow and Sandila, Hardoi in Uttar Pradesh, India that are spread across over 25 acres. As of March 31, 2021, company's aggregate installed capacity of its manufacturing facilities for agro-chemical Technicals was 19,500 MT and Formulations was 6,500 MT. Company manufactured 15,003 MT of Technicals in Fiscal 2021. IPL's manufacturing facilities are equipped with modern plant and machinery capable of producing quality Technicals and Formulations. Company's manufacturing facilities at Dewa Road are ISO 9001: 2015, ISO 14001:2015, ISO 10002: 2018, and ISO 45001: 2018 (OHSAS) certified and at Sandila are ISO 9001: 2015, ISO 14001: 2015, ISO 10002: 2018 and OHSAS 18001: 2007 certified for quality management system, environment management system, customer satisfaction and complaint management system, and occupational health and safety management system, respectively.

Company have two distinct operating verticals, namely, Technicals and Formulations. The following table sets forth the revenue from operations contributed by each of company's verticals in the percentage of company's total revenue from sale of products for the periods indicated.





## **INDIA PESTICIDES LTD**

INVESTMENT RATIONALE			
Diverse Product Portfolio	Company's product portfolio has been diversified over the years and the IPL has grown into a multi-product manufacturer of formulations, herbicides and fungicides Technicals as well as APIs. Diversification across products and sectors has allowed de-risking of business operations. Company's products are exported to regulated markets such as Australia and countries in Europe, Africa and Asia. Diversified product portfolio allows for limited dependence on individual products and helps counter seasonal trends, that are a challenge for agriculture industry in India		
Strong R&D and Product Development Capabilities	R&D team of company comprises PhDs, masters graduates chemistry and a biotechnological engineer .Company has 2 w equipped R&D laboratories, each registered with DSIR . IPL Current in the process of developing processes for certain Technicals, includ 2 fungicides, 2 herbicides, 2 insecticides and 2 intermediates . Compa Commenced construction of 2 manufacturing units at the Sand facility that are proposed to be used for herbicide Technicals. Rate enables company to identify higher margin products that requ specialized manufacturing and handling capabilities . Since 2018, R&D efforts of company have resulted in development of processes products that are not highly toxic and commercialization of Technicals which contributed 42.13% of revenue from operations Fiscal 2021		
Strong Financials	IPL have demonstrated consistent growth in terms of revenues and profitability over the last three Fiscals. IPL's total revenue from operations increased by 90.48% from ₹ 3,406.88 million in Fiscal 2019 to ₹ 6,489.54 million in Fiscal 2021. Company have witnessed consistent improvement in its balance sheet position over the last three Fiscals and net worth has increased from ₹ 1,870.20 million in Fiscal 2019 to ₹ 3,894.79 million in Fiscal 2021. IPL have been able to maintain its debt position and company's long term debt to equity ratio was 0.09, 0.06 and 0.02 as of March 31, 2019, 2020 and 2021. During Fiscals 2019, 2020 and 2021, IPL's ROCE was 32.33%, 35.82% and 45.18%, respectively, while ROE was 23.46%, 27.48% and 34.63%, respectively. IPL's strong operating ratios and its healthy debt equity ratio have allowed company to grow its operations and will allow company to pursue other growth opportunities and fund strategic initiatives. In addition, IPL's EBITDA for Fiscals 2019, 2020 and 2021 was ₹ 706.34 million, ₹ 1,036.56 million and ₹ 1,894.91 million, respectively while company's EBITDA margin was 20.73%, 21.61% and 29.20%, respectively, for similar periods.		
Strong Sourcing Capabilities & Extensive Distribution Network	Company has strong sourcing capabilities with limited reliance on Imports. IPL's raw materials imported from China as a percentage of total raw material purchases was 30.29% in Fiscal 2021. In Fiscals 2019, 2020 and 2021, 64.98%, 65.44% and 61.96% of company's raw materials were sourced locally. As of March 31, 2021, IPL have a network of over 20 sales depot consisting of branches, carrying and forwarding agents, and warehouses spread across 15 states in India and its distribution network comprised a number of dealers and distribution partners across India.		

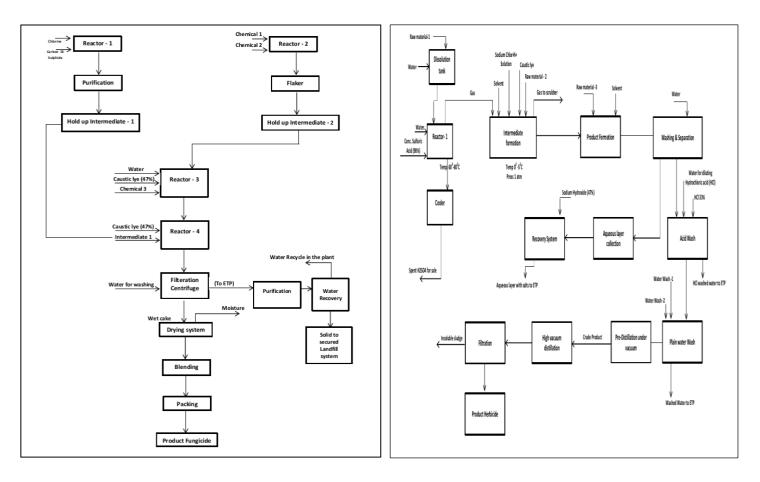


## **INDIA PESTICIDES LTD**

## MANUFACTURING PROCESS

For Fungicide Technicals

For Thiocarbamate herbicides



# **OBJECTS OF ISSUE**

### **Fresh Issue**

- Company proposes to utilise the net proceeds towards funding of the following objects:
- 1. Funding working capital requirements of company; and
- 2. General corporate purposes

## RISKS

IPL require certain approvals and licenses in the ordinary course of business, including certain registrations from the Central Insecticides Board and Registration Committee ("CIBRC") for its products manufactured and sold in India as well as for exports to other jurisdictions. Any failure to successfully obtain such registrations or renew or maintain its statutory and regulatory permits and approvals required to operate its business and manufacturing facilities would adversely affect company's operations, results of operations and financial condition.

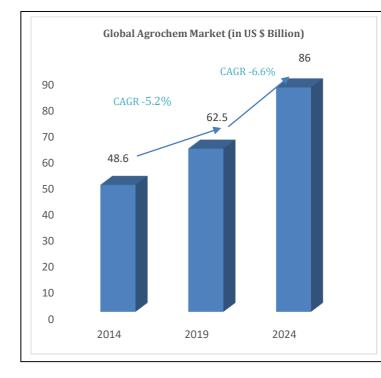


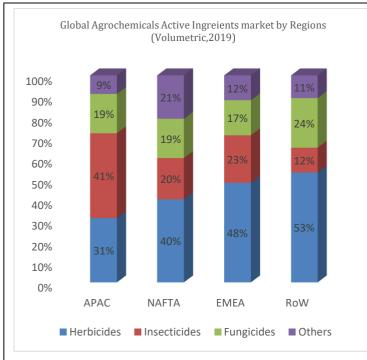
## INDIA PESTICIDES LTD

### **INDUSTRY OVERVIEW**

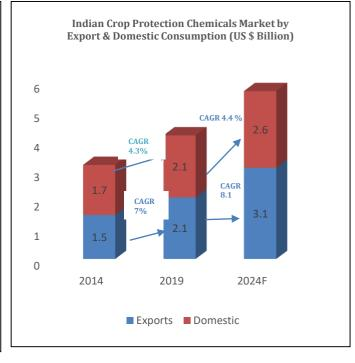
Key Demand Drivers for technical market

- > Supply chain interruptions with China on account of Covid-19 crisis
- > Incentive program by the Government of indiafor manufacturing of actives
- Increase in export led demand
- > Need for increase in crop yield and crop mix

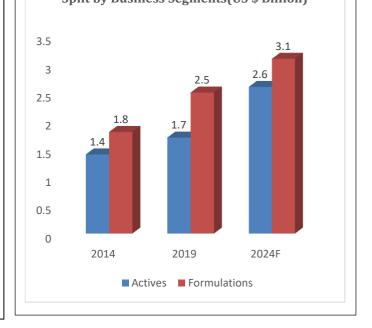




Source: RHP









## **INDIA PESTICIDES LTD**

inancials			(Rs. In Mn
Balance Sheet	FY21	FY20	FY1
EQUITYANDLIABILITIES			
Shareholders' Funds			
Share Capital	111.79	31.83	31.8
Reserves & Surplus	3783.20	2536.56	1838.3
Total (A)	3894.99	2568.39	1870.2
Non-Current Liabilities			
Long Term Borrowings	74.49	104.44	112.6
Deferred Tax Liabilities (Net)	81.03	73.05	75.8
Other Non Current Liabilities	8.02	6.49	3.6
Total (B)	163.54	183.98	192.1
Current Liabilities			
Short Term Borrowings	225.08	135.45	437.7
Trade Payables	740.47	615.42	548.9
Other Current Liabilities	114.91	153.25	123.0
Short Term Provisions	31.81	0.53	0.
Total (C)	1112.27	904.65	1110.0
Total (A+B+C) ASSETS	5170.80	3657.02	3172.3
ASSE 1S Non-Current Assets			
Property, Plant & Equipment	1100.00	050.01	
Rights of use assets	1199.92	950.01	697.
Capital WIP	43.54	42.56	
Intangible Assets	118.85	11.57	47.4
Intangible Assets under development	1.22	1.65	1.9
Non-Current Investments	00.05	20.27	2.5
Other financial assets	99.05	30.37	30.6
Deferred Tax Assets (Net)	28.49	48.84	37.8
Other Non-Current Assets	11.50	20.62	10.0
Total (A)	11.53	20.62	19.9
Current Assets	1502.6	1105.62	837.9
Trade Receivables	21.42.2	1021.74	1702.1
Cash and Cash equivalents	2142.2	1831.74	1783.1
Other Financial Assets	19.07	67.17	16.
Short-Term Loans and Advances	1.16	6.75	9.6
Inventories	500 50	205 72	
Other Current Assets	700.79	385.73	355.2
Total (B)	804.98	260.01	169.9
	3668.2	2551.4	2334.3
Total (A+B)		3657.02	3172.37



## **INDIA PESTICIDES LTD**

(Rs in N	1n)
----------	-----

P&L	FY21	FY20	FY19
Total Revenue (A)	6489.54	4796.27	3406.88
Total Expenditure (B)	4658.60	3860.71	2754.08
EBIDTA	1830.94	935.56	652.80
EBIDTA Margin	28.21	19.51	19.16
Other Income	64.23	101.00	53.54
Depreciation	61.35	50.69	39.58
EBIT	1833.82	985.87	666.76
Interest	34.33	52.18	55.76
PBT	1799.23	933.69	611.00
Tax	454.17	225.70	171.79
PAT	1345.32	707.99	439.21
NPM	20.73	14.76	12.89
ROE %	34.54	27.57	23.48
EPS	12.00	22.24	13.80
BV	34.84	80.69	58.76

# PEERS ANALYSIS

## Following is peer group analysis:

Company Name	Total Revenue	EPS	NAV	RONW %
	( <b>M</b> n)			
Dhanuka Agritech	11451.59	29.71	148.72	19.45
Bharat Rasayan Ltd	12318.70	371.03	1327.73	27.83
UPL Ltd	358600	23.24	252.37	9.95
Rallis India	22861.50	9.51	72.48	12.90
PI Industries	34154.00	33.05	189.64	15.31
Sumitomo Chemicals	24354.57	4.10	24.48	16.34
Atul Ltd	41711.00	224.69	1063.63	19.26
India Pesticides Ltd	6553.77	12.00	34.84	34.54

(Source RHP)



## **INDIA PESTICIDES LTD**

## Rs in Mn)

Cash Flow Statement	FY21	FY20	FY19
(A) Cash Flow from operating Activities:	832.94	751.50	(33.79)
<b>B) Cash Flow From Investing activities:</b>	(840.20)	(310.70)	(6.37)
C) Cash Flow From Financing Activities:	(40.85)	(389.93)	92.94
Net increase/(Decrease) in cash & cash equivalents(A+B+C)	(48.10)	50.87	(7.22)
Cash equivalents at the beginning of the year	67.17	16.30	23.52
Cash equivalents at the end of the year	19.07	67.17	16.30



## INDIA PESTICIDES LTD

## DISCLAIMER

HEM Securities Limited ("Research Entity or HSL") is regulated by the Securities and Exchange Board of India ("SEBI") and is licensed to carry on the business of broking, depository services, merchant banking services, Portfolio Management Services and other related activities. Broking services offered by HEM Securities Limited are under SEBI Registration No.: INZ000168034.

This Report has been prepared by HEM Securities Limited in the capacity of a Research Analyst having SEBI Registration No. INH100002250 and distributed as per SEBI (Research Analysts) Regulations 2014. This report does not constitute an offer or solicitation for the purchase or sale of any financial instrument or as an official confirmation of any transaction. The information contained herein is from publicly available data or other sources believed to be reliable. This report is provided for assistance only and is not intended to be and must not alone be taken as the basis for an investment decision. The user assumes the entire risk of any use made of this information. Each recipient of this report should make such investigation as it deems necessary to arrive at an independent evaluation of an investment in the securities of companies referred to in this document (including the merits and risks involved), and should consult his own advisors to determine the merits and risks of such investment. This should not be construed as invitation or solicitation to do business with HSL. The investment discussed or views expressed may not be suitable for all investors.

This information is strictly confidential and is being furnished to you solely for your information. This information should not be reproduced or redistributed or passed on directly or indirectly in any form to any other person or published, copied, in whole or in part, for any purpose. This report is not directed or intended for distribution to, or use by, any person or entity who is a citizen or resident of or located in any locality, state, country or other jurisdiction, where such distribution, publication, availability or use would be contrary to law, regulation or which would subject HSL and associates / group companies to any registration or licensing requirements within such jurisdiction. The distribution of this report in certain jurisdictions may be restricted by law, and persons in whose possession this report comes, should observe, any such restrictions. The information given in this report is as of the date of this report and there can be no assurance that future results or events will be consistent with this information. This information is subject to change without any prior notice. HSL reserves the right to make modifications and alterations to this statement as may be required from time to time. HSL or any of its associates / group companies shall not be in any way responsible for any loss or damage that may arise to any person from any inadvertent error in the information contained in this report. HSL is committed to providing independent and transparent recommendation to its clients. Neither HSL nor any of its associates, group companies, directors, employees, agents or representatives shall be liable for any damages whether direct, indirect, special or consequential including loss of revenue or lost profits that may arise from or in connection with the use of the information. Our proprietary trading and investment businesses may make investment decisions that are inconsistent with the recommendations expressed herein. Past performance is not necessarily a guide to future performance. The disclosures of interest statements incorporated in this report are provided solely to enhance the transparency and should not be treated as endorsement of the views expressed in the report.

We offer our research services to clients as well as our prospects. Though this report is disseminated to all the customers simultaneously, not all customers may receive this report at the same time. We will not treat recipients as customers by virtue of their receiving this report.

HSL and its associates, officer, directors, and employees, research analyst (including relatives) worldwide may: (a) from time to time, have long or short positions in, and buy or sell the securities thereof, of company(ies), mentioned herein or (b) be engaged in any other transaction involving such securities and earn brokerage or other compensation or act as a market maker in the financial instruments of the subject company/company(ies) discussed herein or act as advisor or lender/borrower to such company(ies) or have other potential/material conflict of interest with respect to any recommendation and related information and opinions at the time of publication of research report or at the time of public appearance.

Investments in securities market are subject to market risks, read all the related documents carefully before investing.